SPRING 2019

ALUMNI EMPLOYMENT OUTCOMES

BY MAJOR GROUPS

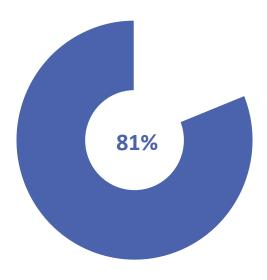


TABLE OF CONTENTS

OVERALL	3
DESIGN	4
MEDIA	5
FINE ARTS 2D	6
FINE ARTS 3D	7
ART EDUCATION	8
HISTORY OF ART	9

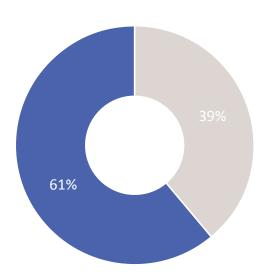
OVERALL

EMPLOYMENT RELATION TO MAJOR



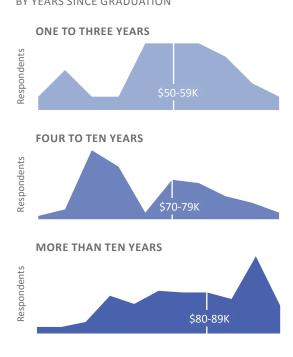
Eighty-one percent reported that their current employment is related to their major.

TYPE OF EMPLOYMENT

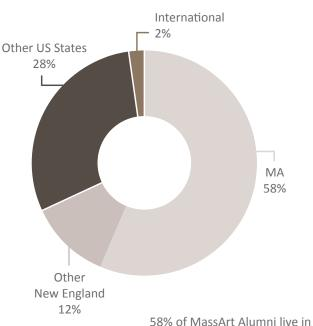


Sixty-one percent work for an employer and 39% are self employed or freelance.

MEDIAN ANNUAL SALARY RANGE BY YEARS SINCE GRADUATION

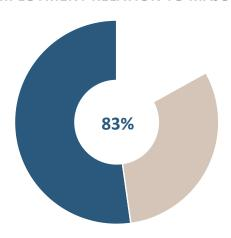


LOCATION OF ALUMNI RESPONDENTS



Massachusetts and 70% live in all of New England.

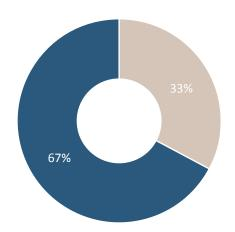
EMPLOYMENT RELATION TO MAJOR



Eighty-three percent reported current employment is directly or somewhat related to their major.

Somewhat related to major Directly related to major

TYPE OF EMPLOYMENT



Thirty-three percent are self employed or freelance and 67% work for an employer.

Self-employed or freelance Work for an employer

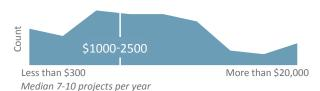
TYPE OF INCOME

49%	25%	27%
Paid Annual Salary	,	Paid by Project, Contract or Commission

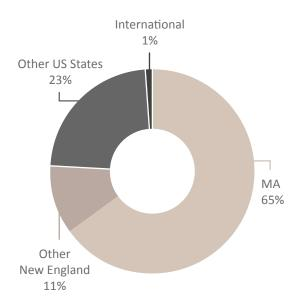
Median Annual Salary Range



Median Project, Contract Or Commission Rate



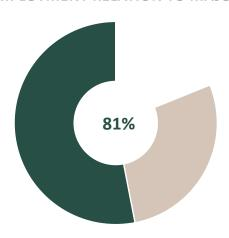
LOCATION OF ALUMNI RESPONDENTS



Sixty-five percent of Design Alumni live in Massachusetts and 76% live in all of New England.

MEDIA 194 MEDIA MAJOR ALUMNI RESPONDED TO A SPRING 2019 SURVEY

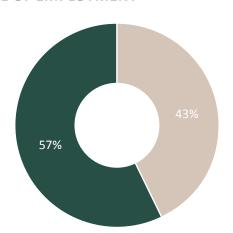
EMPLOYMENT RELATION TO MAJOR



Eighty-one percent reported current employment is directly or somewhat related to their major.

Somewhat related to major Directly related to major

TYPE OF EMPLOYMENT



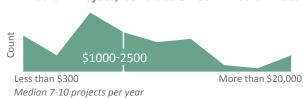
Forty-three percent are self employed or freelance and 57% work for an employer.

Self-employed or freelance Work for an employer

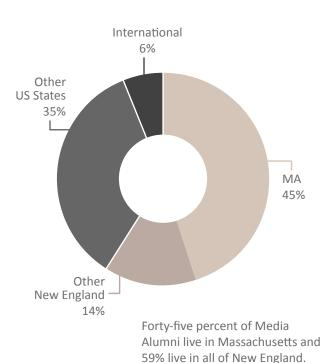
TYPE OF INCOME

41%	29%	30%
Paid Annual Salary	,	Paid by Project, Contract or Commission
Median Annual	Salary Rang	e
Less than \$10K	\$70-7	79K More than \$150K

Median Project, Contract Or Commission Rate

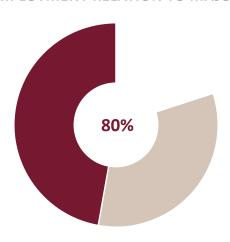


LOCATION OF ALUMNI RESPONDENTS



FINE ARTS 2D 182 FA2D MAJOR ALUMNI RESPONDED TO A SPRING 2019 SURVEY

EMPLOYMENT RELATION TO MAJOR

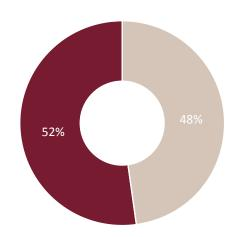


Eighty percent reported current employment is directly or somewhat related to their major.

Somewhat related to major

Directly related to major

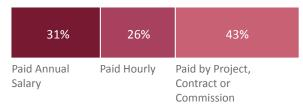
TYPE OF EMPLOYMENT



Forty-eight percent are self employed or freelance and 52% work for an employer.

Self-employed or freelance Work for an employer

TYPE OF INCOME

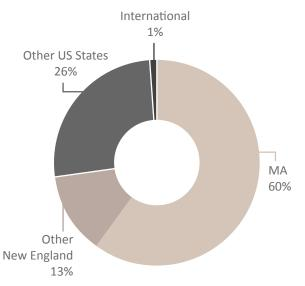




Median Project, Contract Or Commission Rate



LOCATION OF ALUMNI RESPONDENTS

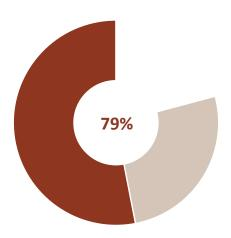


Sixty percent of Fine Arts 2D Alumni live in Massachusetts and 73% live in all of New England.

Painting, Printmaking 6

FINE ARTS 3D 216 FA3D MAJOR ALUMNI RESPONDED TO A SPRING 2019 SURVEY

EMPLOYMENT RELATION TO MAJOR

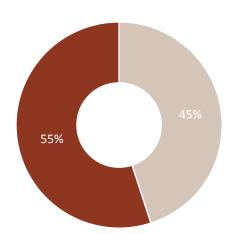


Seventy-nine percent reported current employment is directly or somewhat related to their major.

Somewhat related to major

Directly related to major

TYPE OF EMPLOYMENT



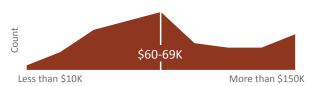
Forty-five percent are self employed or freelance and 55% work for an employer.

Self-employed or freelance Work for an employer

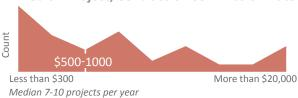
TYPE OF INCOME

35%	29%	36%
Paid Annual Salary	,	Paid by Project, Contract or Commission

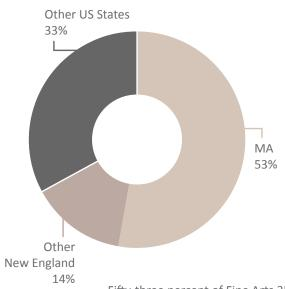
Median Annual Salary Range



Median Project, Contract Or Commission Rate



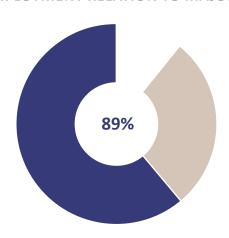
LOCATION OF ALUMNI RESPONDENTS



Fifty-three percent of Fine Arts 3D Alumni live in Massachusetts and 67% live in all of New England.

ART EDUCATION 119 ART ED. MAJOR ALUMNI RESPONDED TO A SPRING 2019 SURVEY

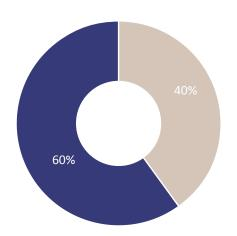
EMPLOYMENT RELATION TO MAJOR



Eighty-nine percent reported current employment is directly or somewhat related to their major.

Somewhat related to major Directly related to major

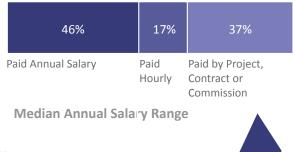
TYPE OF EMPLOYMENT



Forty percent are self employed or freelance and 60% work for an employer.

Self-employed or freelance Work for an employer

TYPE OF INCOME





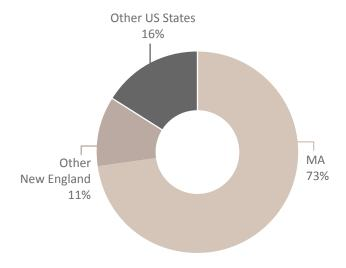
Median Project, Contract Or Commission Rate Count

More than \$20,000

Less than \$300 Median 7-10 projects per year

\$500-1000

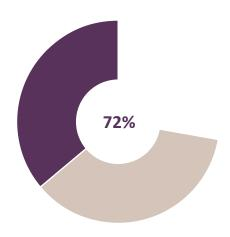
LOCATION OF ALUMNI RESPONDENTS



Seventy-three percent of Art Education Alumni live in Massachusetts and 84% live in all of New England.

HISTORY OF ART 25 HISTORY OF ART ALUMNI RESPONDED TO A SPRING 2019 SURVEY

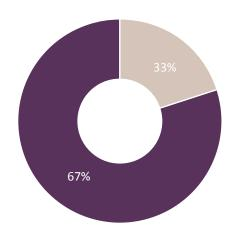
EMPLOYMENT RELATION TO MAJOR



Seventy-two percent reported current employment is directly or somewhat related to their major.

Somewhat related to major Directly related to major

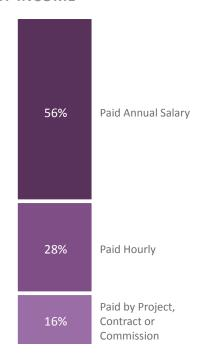
TYPE OF EMPLOYMENT



Thirty-three percent are self employed or freelance and 67% work for an employer.

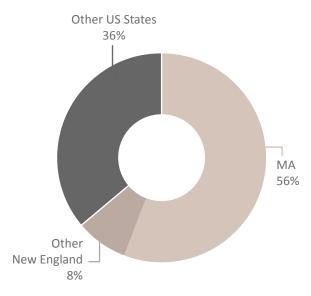
Self-employed or freelance Work for an employer

TYPE OF INCOME



^{*}Median Annual Salary Range and Median Project, Contract, and Commission Rate was omitted due to the low response count

LOCATION OF ALUMNI RESPONDENTS



Fifty-six percent of Art History Alumni live in Massachusetts and 64% live in all of New England.