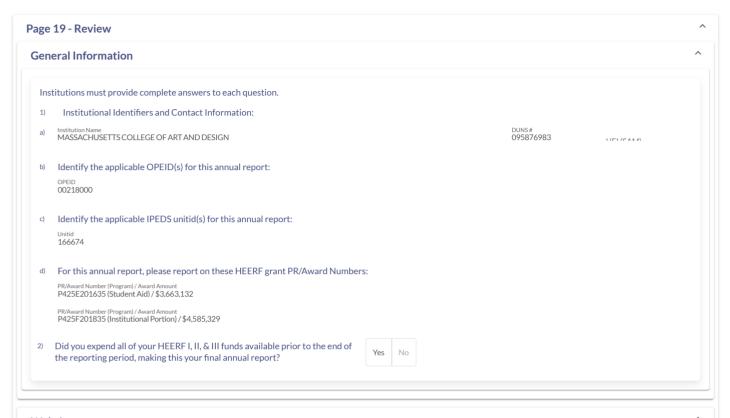
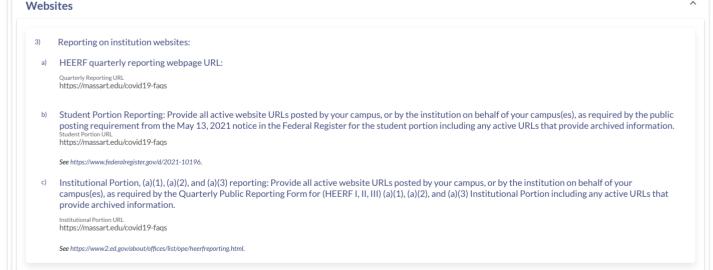
ESF / ESF Reporting / HEER - 095876983 - Year Two - Page 19 - Review

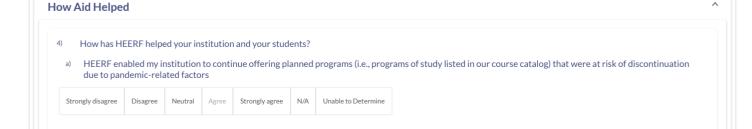
HEER Recipient Reporting Data Collection - Year Two

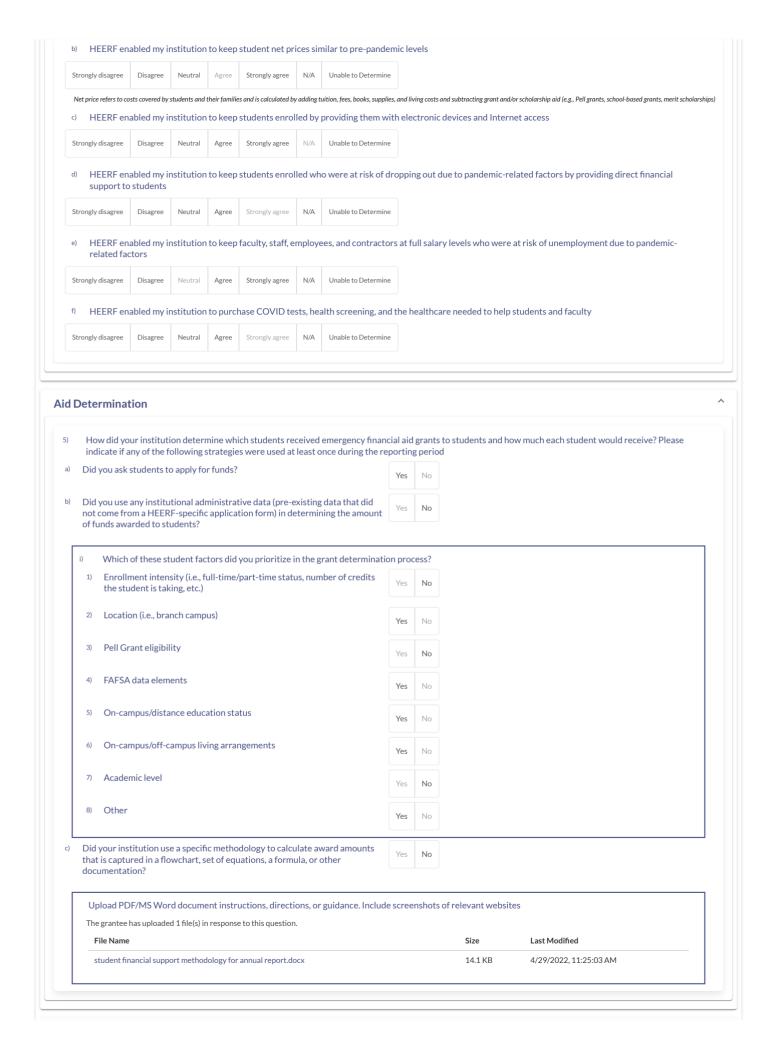
Last Modified: gspaziani@massart.edu - 3/27/2023, 1:24:08 PM

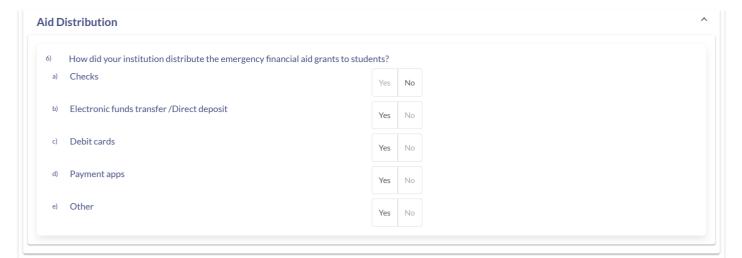
In Progress











Emergency Grants - Guidance

7) Did your institution provide any instructions, directions, or guidance to students (e.g., FAQs) about the emergency financial aid grants upon disbursement?



Upload PDF/MS Word document instructions, directions, or guidance. Include screenshots of relevant websites

The grantee has uploaded 5 file(s) in response to this question.

File Name	Size	Last Modified
cares act eligibility uncertain email - no fasfa.docx	13.6 KB	5/2/2022, 12:35:44 PM
cares act eligible email text (1).docx	13.2 KB	5/2/2022, 2:35:54 PM
cares act not eligible email.docx	12.8 KB	5/2/2022, 12:35:48 PM
cares act postcard text 9.2.21.docx	15.1 KB	5/2/2022, 12:35:44 PM
communications with students - website.docx	14.2 KB	5/2/2022, 1:01:09 PM

Emergency Grants - Counts, Student, and Institution Funds

- 8) What percentage of students received emergency grants and how much did students receive in emergency grants by fund type and student type?

 Note: Institutions must provide complete answers to each question.
- a) Complete the following table:

When PEDS definitions apply (categories labeled with "(IPEDS categories)" in the form), use the same category for each student that is used to report to IPEDS. For the second and third annual HEERF reports (reporting on calendar years 2021 and 2022 in early 2022 and early 2023 respectively), if a student is not reported to IPEDS, for example because they are not enrolled for credit in courses that could lead to an award, then report that student under "Students not categorized in IPEDS." In the fourth, and fifth annual HEERF reports "Students not categorized in IPEDS" will no longer be an option in the form and institutions will need to track all of their students (regardless of if they would be included in IPEDS enrollment counts) and categorize them using the IPEDS classification methodology

Emergency Financial Aid Grants Awarded to Students: Report only disbursements related to Emergency Financial Aid Grants including using those grants to satisfy outstanding accounts. Any disbursements unrelated to Emergency Financial Aid Grants should not be included in the reported expenditures

	Undergraduate ₆ full-time ₇ Pell grant recipients ₈	Undergraduate ₆ full-time ₇ Non- Pell grant recipients ₉	Undergraduate ₆ part-time Pell grant recipients	Undergraduate ₆ part-time Non- Pell grant recipients	Graduate full- time recipients	Graduate part-time recipients	Total
Number of Students How many students were enrolled? (unduplicated count for the reporting period)	Number 642	Number 1,363	Number 51	Number 204	Number 148	Number 21	Total 2,429
Number of HEERF Student Recipients – Emergency Grants to Students (unduplicated) How many students received HEERF emergency financial aid grants? (unduplicated across all HEERF sections)	Number 642	Number 1,268	Number 51	Number 130	Number 132	Number 14	Total 2,237
HEERF (a)(1) Student Aid Portion Amount Disbursed What was the amount disbursed directly to students as Emergency Financial Aid Grants?	Amount \$ 1,065,350.00	Amount \$ 1,417,800.00	Amount \$ 48,950.00	Amount \$ 127,050.00	Amount \$ 159,500.00	Amount \$ 15,400.00	Total \$2,834,050.00
HEERF (a)(1) Student Aid Portion Amount Disbursed What was the amount of Emergency Financial Aid Grants applied to satisfy student's outstanding account balance upon receiving	Amount \$ 0.00	Amount \$ 0.00	Amount \$ 0.00	Amount \$ 0.00	Amount \$ 0.00	Amount \$ 0.00	Total \$0.00

	Undergraduate ₆ full-time ₇ Pell grant recipients ₈	Undergraduate ₆ full-time ₇ Non- Pell grant recipients ₉	Undergraduate ₆ part-time Pell grant recipients	Undergraduate ₆ part-time Non- Pell grant recipients	Graduate full- time recipients	Graduate part-time recipients	Total
affirmative written consent from students to do so? If funds were not used for this purpose, report \$0. Include only amounts that benefited students who directly received Emergency Financial Aid Grants.							
HEERF (a)(1) Institutional Portion Amount Disbursed What was the amount disbursed directly to students as Emergency Financial Aid Grants?	Amount \$ 0.00	Amount \$ 0.00	Amount \$ 0.00	Amount \$ 0.00	Amount \$ 0.00	Amount \$ 0.00	Total \$0.00
HEERF (a)(1) Institutional Portion Amount Disbursed What was the amount of Emergency Financial Aid Grants applied to satisfy student's outstanding account balances? If funds were not used for this purpose, report \$0. Include only amounts that benefited students who directly received Emergency Financial Aid Grants.	Amount \$0.00	Amount \$0.00	Amount \$0.00	Amount \$ 0.00	Amount \$0.00	Amount \$ 0.00	Total \$0.00

 $^{^6 \}text{For students in both undergraduate}$ and graduate categories, classify as a graduate student.

Emergency Grants - (a)(2), (a)(3), and (a)(4) Funds

Your institution did not receive an award from these programs.

Emergency Grants - Min/Max, Calculated Totals, and Averages

- What percentage of students received emergency grants and how much did students receive in emergency grants by fund type and student type?

 Note: Institutions must provide complete answers to each question.
- a) Complete the following table:

When IPEDS definitions apply (categories labeled with "(IPEDS categories)" in the form), use the same category for each student that is used to report to IPEDS. For the second and third annual HEERF reports (reporting on calendar years 2021 and 2022 in early 2022 and early 2023 respectively), if a student is not reported to IPEDS, for example because they are not enrolled for credit in courses that could lead to an award, then report that student under "Students not categorized in IPEDS." In the third, fourth, and fifth annual HEERF reports "Students not categorized in IPEDS" will no longer be an option in the form and institutions will need to track all of their students (regardless of if they would be included in IPEDS enrollment counts) and categorize them using the IPEDS classification methodology

Emergency Financial Aid Grants Awarded to Students: Report only disbursements related to Emergency Financial Aid Grants including using those grants to satisfy outstanding accounts. Any disbursements unrelated to Emergency Financial Aid Grants should not be included in the reported expenditures

	Undergraduate ₆ full-time ₇ Pell grant recipients ₈	Undergraduate ₆ full-time ₇ Non- Pell grant recipients ₉	Undergraduate ₆ part-time Pell grant recipients	Undergraduate ₆ part-time Non- Pell grant recipients	Graduate full- time recipients	Graduate part- time recipients	Total
Minimum and maximum award Minimum (non-zero amount) combined (combined across HEERF funds) amount awarded to any one student who received any HEERF funds.	Amount \$ 400.00	Amount \$ 400.00	Amount \$ 400.00	Amount \$ 400.00	Amount \$ 400.00	Amount \$ 400.00	Overall Minimum \$400.00
Minimum and maximum award Maximum combined (combined across HEERF funds) amount awarded to any one student who received any HEERF funds.	Amount \$ 2.150.00	Amount \$ 2.150.00	Amount \$ 2.150.00	Amount \$ 2.150.00	Amount \$ 1.900.00	Amount \$ 1.500.00	Overall Maximum \$2.150.00
HEERF Amount of Grants Disbursed What was the amount of grants disbursed to students through all HEERF funds?	Amount \$1,065,350.00	Amount \$1,417,800.00	Amount \$48,950.00	Amount \$127,050.00	Amount \$159,500.00	Amount \$15,400.00	Total \$2,834,050.00
Average HEERF Amount Awarded Among students who received HEERF emergency financial aid grants, what was the average award amount per student?	Amount \$1,659.42	Amount \$1,118.14	Amount \$959.80	Amount \$977.31	Amount \$1,208.33	Amount \$1,100.00	Total \$1,266.90

 $^{^6 \}mbox{For students}$ in both undergraduate and graduate categories, classify as a graduate student.

⁷For students who had multiple enrollment intensities, classify as full-time.

⁸Designate the student as a Pell grant recipient if the student was a Pell grant recipient at any time within the applicable reporting period.

⁹Includes non-FAFSA filers.

 $^{^{7}} Students\,that\,are\,not\,considered\,undergraduate\,or\,graduate\,students, for\,example, non-credit\,students.$

 $^{^8 \}mbox{For students}$ who had multiple enrollment intensities, classify as full-time.

⁹Designate the student as a Pell grant recipient if the student was a Pell grant recipient at any time within the applicable reporting period.

Emergency Grants - Title IV

- What percentage of students received emergency grants and how much did students receive in emergency grants by fund type and student type?

 Note: Institutions must provide complete answers to each question.
- b) Among the students enrolled in your institution, how many were NOT Title IV eligible throughout their enrollment during the reporting period? Enrolled Students Not Eligible 7722

Based on the Department's Final Regulations issued on May 14, 2021 (86 FR 26608, available at https://www.federalregister.gov/d/2021-10190), students are not required to be eligible for Title IV student financial aid in order to receive HEERF emergency financial aid grants. Title IV eligibility for this question is based on the number of students for whom the institution has received an Institutional Student Information Record (ISIR) plus the number of students who completed any alternative form developed by the institution. In reporting these data, students should be classified as Title IV eligible if they were determined to be Title IV eligible at any point during the reporting period.

- i) The percentage of students enrolled in your institution who were NOT Title IV eligible throughout their enrollment during the reporting period is Percentage of Enrolled Students Not Eligible 29.72%
- c) Among students who received emergency financial aid grants, how many were NOT Title IV eligible throughout their enrollment during the reporting period?
 Students Not Eligible Who Received Grants
 398
 - The percentage of students who received emergency financial aid grants who were not Title IV eligible throughout their enrollment during the reporting period is

 Percentage of Students Not Eligible Who Received Grants
 17.79%

Emergency Grants - Race/Ethnicity

- What percentage of students received emergency grants and how much did students receive in emergency grants by fund type and student type?

 Note: Institutions must provide complete answers to each question.
- What number of students were enrolled, what number received emergency grants, and how much grant aid did the students receive by IPEDS race/ethnicity categories?

Race/Ethnicity (IPEDS categories)	Enrolled student count (unduplicated)	Number of students who received at least one Emergency Financial Aid Grant (unduplicated)	What was the total amount of Emergency Financial Aid Grants disbursed to students through all HEERF funds?	Average HEERF Amount Awarded
American Indian or Alaska Native	Count 1	Number 1	Amount \$ 2,150.00	Amount \$2,150.00
Asian	Count	Number	Amount	Amount
	180	165	\$ 214,950.00	\$1,302.73
Black or African American	Count	Number	Amount	Amount
	103	98	\$ 126,450.00	\$1,290.31
Hispanic/Latino	Count	Number	Amount	Amount
	301	288	\$ 392,250.00	\$1,361.98
Native Hawaiian or Other Pacific	Count 2	Number	Amount	Amount
Islander		2	\$ 800.00	\$400.00
White	Count 1,328	Number 1,235	Amount \$ 1,514,750.00	Amount \$1,226.52
Two or more races	Count	Number	Amount	Amount
	88	84	\$ 120,000.00	\$1,428.57
Race/ethnicity unknown	Count	Number	Amount	Amount
	284	262	\$ 354,150.00	\$1,351.72
Nonresident alien	Count	Number	Amount	Amount
	142	105	\$ 110,950.00	\$1,056.67
Students not categorized in IPEDS	Count O	Number O	Amount \$ 0.00	Amount

Emergency Grants - Gender and Age

- What percentage of students received emergency grants and how much did students receive in emergency grants by fund type and student type?

 Note: Institutions must provide complete answers to each question.
- e) What number of students were enrolled, what number received emergency grants, and how much grant aid did the students receive by IPEDS gender categories?

Gender/Age (IPEDS categories)	Enrolled student count (unduplicated)	Number of students who received at least one Emergency Financial Aid Grant (unduplicated)	What was the total amount of grants disbursed to students through all HEERF funds?	Average HEERF Amount Awarded
Men	Count	Number	Amount	Amount
	654	596	\$ 775.000.00	\$1.300.34
Women	Count	Number	Amount	Amount
	1.775	1.583	\$ 2.059.050.00	\$1.300.73
Students not categorized in IPEDS	Count O	Number O	Amount \$ 0.00	A

What number of students were enrolled, what number received emergency grants and how much grant aid did the students receive by IPEDS age categories? Institutions should follow IPEDS Fall enrollment guidelines (https://nces.ed.gov/ipeds/use-the-data/survey-components/8/fall-enrollment) for when to capture a student's age. For example, institutions operating on a traditional academic year calendar (semester, trimester, quarter, or 4-1-4) report Fall enrollment as of the institution's official fall reporting date or October 15. Institutions operating on a calendar that differs by program or that enrolls students on a continuous basis (referred to as program reporters) report Fall enrollment as students enrolled any time during the period August 1 and October 31.

Ages 25 and older	Count 405	Number 146	Amount \$ 174,900.00	Amount \$1,197.95
Ages 24 and younger	Count 2,022	Number 2,022	Amount \$ 2,659,150.00	Amount \$1,315.11
Age not available in administrative records (e.g., IPEDS, FAFSA, etc.)	Count 2	Number O	Amount \$ 0.00	Amount

Institutiona	Expenditures
--------------	---------------------



a) Has your institution designated HEERF program funds for a specific purpose or budget objective in future calendar years (for example, operation and maintenance of plant, academic programs, residential programs, future institutional aid)?



1) If no, are HEERF program funds being reserved for use as needed?

Provide the total amount of HEERF funds expended during the reporting period on each of the following categories:

Providing additional Emergency Financial Aid Grants to students.

Amount in (a)(1) institutional dollars \$0.00 Amount in (a)(2) dollars, if applicable \$0.00 Amount in (a)(3) dollars, if applicable \$0.00

Using Emergency Financial Aid Grants to cover student outstanding account balances for costs such as debt forgiveness, room, board, tuition, or fees.

Amount in (a)(1) institutional dollars

Amount in (a)(2) dollars, if applicable

\$0.00

\$0.00

\$0.00

\$0.00

Explanatory Notes Not Applicable

Explanatory Notes Not Applicable

Indirect cost recovery/facilities and administrative costs charged on the grants.



Not Applicable		
overing the cost of providing addition mount in (a)(1) institutional dollars 0.00	nal technology hardware to students, such as lapto Amount in (a)(2) dollars, if applicable \$ 0.00	ops or tablets, or covering the added cost of technology fees. Amount in (a)(3) dollars, if applicable \$0.00
Explanatory Notes Not Applicable		
roviding or subsidizing the costs of h	gh-speed internet to students or faculty to transiti	ion to an online environment.
mount in (a)(1) institutional dollars 0.00	Amount in (a)(2) dollars, if applicable $$0.00$	Amount in (a)(3) dollars, if applicable 0.00
Explanatory Notes Not Applicable		
	ther off-campus housing for students who need to	sing to one student per room; subsidizing housing costs to reduble isolated; paying travel expenses for students who need to
mount in (a)(1) institutional dollars 74,280.66	Amount in (a)(2) dollars, if applicable $$0.00$	Amount in (a)(3) dollars, if applicable $\$0.00$
Explanatory Notes The college reserved blocks of hotels roor	ns for quarantine space during academic year 21-22.	
ubsidizing food service to reduce der ocial distancing.	sity in eating facilities, to provide pre-packaged m	eals, or to add hours to food service operations to accommoda
mount in (a)(1) institutional dollars 0.00	Amount in (a)(2) dollars, if applicable $$0.00$	Amount in (a)(3) dollars, if applicable $\$ 0.00$
Explanatory Notes Not applicable		
osts related to operating additional operations.	lass sections to enable social distancing, such as th	nose for hiring more instructors and increasing campus hours o
mount in (a)(1) institutional dollars 0.00	Amount in (a)(2) dollars, if applicable $\$~0.00$	Amount in (a)(3) dollars, if applicable $$0.00$
Explanatory Notes Not applicable		
Campus safety and operations. Cluding costs or expenses related to the disinfecting of equency of cleaning, the reconfiguration of facilities to		l protective equipment (PPE), purchases of cleaning supplies, adding personnel to increase
mount in (a)(1) institutional dollars 124,888.64	Amount in (a)(2) dollars, if applicable $$0.00$	Amount in (a)(3) dollars, if applicable $\$~0.00$
Explanatory Notes Funds were used to supplies and equipme	nt necessary to meet local public health mandates and to i	increase cleaning and monitoring protocols.
	nal instructional equipment and supplies (such as la s during a single class period and to provide time fo	aboratory equipment or computers) to reduce the number of for disinfection between uses.
mount in (a)(1) institutional dollars 270,200.79	Amount in (a)(2) dollars, if applicable $$0.00$	Amount in (a)(3) dollars, if applicable $$0.00$

Purchasing faculty and staff training in online instruction; or paying additional funds to staff who are providing training in addition to their regular job responsibilities.

Amount in (a)(1) institutional dollars \$0.00

Explanatory Notes

Amount in (a)(2) dollars, if applicable \$0.00

Amount in (a)(3) dollars, if applicable \$0.00

Explanatory Notes Not Applicable		
Purchasing, leasing, or renting additional letworks to parking lots or public spaces	· ·	ing, or upgrading campus wi-fi access or extending open
amount in (a)(1) institutional dollars 87,328.73	Amount in (a)(2) dollars, if applicable $$0.00$	Amount in (a)(3) dollars, if applicable \$ 0.00
Explanatory Notes Expansion of campus license for creative clouremote meetings with internal and external p		nd hybrid learning. Support for campus wide zoom license to support
mplementing evidence-based practices to including funding to cover the cost of vaccine distribution.	to monitor and suppress coronavirus in accordar	nce with public health guidelines.
Amount in (a)(1) institutional dollars \$ 1.086.817.28	Amount in (a)(2) dollars, if applicable $$0.00$	Amount in (a)(3) dollars, if applicable \$ 0.00
Explanatory Notes Funds were utilized to support creation of a c	campus testing site, purchase of test kits, test processing	g, software for results reporting and tracking.
	aid applicants about the opportunity to receive a or other circumstances, described in section 479	financial aid adjustment due to the recent unemployment of a A of the Higher Education Act of 1965.
Amount in (a)(1) institutional dollars \$ 2,206.00	Amount in (a)(2) dollars, if applicable $$0.00$	Amount in (a)(3) dollars, if applicable $$0.00$
Explanatory Notes Flyers were sent to students and families to e	explain the planned distribution of CARES ACT student	grants and to share information related to appeals as needed.
Flyers were sent to students and families to e	explain the planned distribution of CARES ACT student March 19, 2021) for more information regarding what may be approp	
Flyers were sent to students and families to e		
Flyers were sent to students and families to e Replacing lost revenue from all sources. Please see the Department's HEERF Lost Revenue FAQs (M Amount in (a)(1) institutional dollars \$ 758,498.00 Explanatory Notes Upon the end of our fiscal year, the college we	March 19, 2021) for more information regarding what may be appropriate Amount in (a)(2) dollars, if applicable \$ 0.00	riately included in an estimate of lost revenue. Amount in (a)(3) dollars, if applicable \$ 0.00 ost revenue allowed per the guidelines. Lost revenue was derived by
Replacing lost revenue from all sources. Please see the Department's HERF Lost Revenue FAQs (Mamount in (a)(1) institutional dollars \$ 758,498.00 Explanatory Notes Upon the end of our fiscal year, the college we comparing FY21 revenue against the 3 year a	March 19, 2021) for more information regarding what may be appropriate \$0.00 amount in (a)(2) dollars, if applicable \$0.00 worked with our audit team to determine the amount of I avg of FY 17-FY19 - the time period that would best rep	riately included in an estimate of lost revenue. Amount in (a)(3) dollars, if applicable \$ 0.00 ost revenue allowed per the guidelines. Lost revenue was derived by
Flyers were sent to students and families to e Replacing lost revenue from all sources. Please see the Department's HEERF Lost Revenue FAQs (M Amount in (a)(1) institutional dollars \$758,498.00 Explanatory Notes Upon the end of our fiscal year, the college we	March 19, 2021) for more information regarding what may be appropriate \$0.00 amount in (a)(2) dollars, if applicable \$0.00 worked with our audit team to determine the amount of I avg of FY 17-FY19 - the time period that would best rep	riately included in an estimate of lost revenue. Amount in (a)(3) dollars, if applicable \$ 0.00 ost revenue allowed per the guidelines. Lost revenue was derived by
Flyers were sent to students and families to e Replacing lost revenue from all sources. Please see the Department's HEERF Lost Revenue FAQs (Mamount in (a)(1) institutional dollars 5758,498.00 Explanatory Notes Upon the end of our fiscal year, the college we comparing FY21 revenue against the 3 year a Other Uses of (a)(1) Institutional Portion Amount in (a)(1) institutional dollars	March 19, 2021) for more information regarding what may be appropriate \$0.00 amount in (a)(2) dollars, if applicable \$0.00 worked with our audit team to determine the amount of I avg of FY 17-FY19 - the time period that would best rep	riately included in an estimate of lost revenue. Amount in (a)(3) dollars, if applicable \$ 0.00 ost revenue allowed per the guidelines. Lost revenue was derived by
Replacing lost revenue from all sources. Please see the Department's HEERF Lost Revenue FAQs (MAmount in (a)(1) institutional dollars \$ 758,498.00 Explanatory Notes Upon the end of our fiscal year, the college we comparing FY21 revenue against the 3 year at the second of the comparing FY21 revenue against the 3 year at the second of the comparing FY21 revenue against the 3 year at the second of the comparing FY21 revenue against the 3 year at the second of the comparing FY21 revenue against the 3 year at the second of the comparing FY21 revenue against the 3 year at the second of the comparing FY21 revenue against the 3 year at the second of the comparing FY21 revenue against the 3 year at the second of the comparing FY21 revenue against the 3 year at the second of the comparing FY21 revenue against the 3 year at the second of th	March 19, 2021) for more information regarding what may be appropriate to the second of the second o	riately included in an estimate of lost revenue. Amount in (a)(3) dollars, if applicable \$ 0.00 ost revenue allowed per the guidelines. Lost revenue was derived by resent normal activity.
Replacing lost revenue from all sources. Please see the Department's HEERF Lost Revenue FAQs (MAmount in (a)(1) institutional dollars \$ 758,498.00 Explanatory Notes Upon the end of our fiscal year, the college we comparing FY21 revenue against the 3 year at Other Uses of (a)(1) Institutional Portion Amount in (a)(1) institutional dollars \$ 0.00 Explanatory Notes Not applicable Other uses of (a)(2) or (a)(3) funds, if applications and the second secon	Amount in (a)(2) dollars, if applicable \$0.00 Amount in to (a)(2) dollars, if applicable \$0.00 or ked with our audit team to determine the amount of I avg of FY 17-FY19 - the time period that would best rep	riately included in an estimate of lost revenue. Amount in (a)(3) dollars, if applicable \$ 0.00 ost revenue allowed per the guidelines. Lost revenue was derived by
Replacing lost revenue from all sources. Please see the Department's HEERF Lost Revenue FAQs (MAmount in (a)(1) institutional dollars \$ 758,498.00 Explanatory Notes Upon the end of our fiscal year, the college we comparing FY21 revenue against the 3 year at the second of the comparing FY21 revenue against the 3 year at the second of the comparing FY21 revenue against the 3 year at the second of the comparing FY21 revenue against the 3 year at the second of the comparing FY21 revenue against the 3 year at the second of the comparing FY21 revenue against the 3 year at the second of the comparing FY21 revenue against the 3 year at the second of the comparing FY21 revenue against the 3 year at the second of the comparing FY21 revenue against the 3 year at the second of the comparing FY21 revenue against the 3 year at the second of th	Amount in (a)(2) dollars, if applicable \$0.00 Amount of team to determine the amount of lavg of FY 17-FY19 - the time period that would best rep I funds. Amount in (a)(2) dollars, if applicable	riately included in an estimate of lost revenue. Amount in (a)(3) dollars, if applicable \$ 0.00 ost revenue allowed per the guidelines. Lost revenue was derived by resent normal activity. Amount in (a)(3) dollars, if applicable
Replacing lost revenue from all sources. Please see the Department's HERF Lost Revenue FAQs (Mamount in (a)(1) institutional dollars \$ 758,498.00 Explanatory Notes Upon the end of our fiscal year, the college we comparing FY21 revenue against the 3 year at Other Uses of (a)(1) Institutional Portion Amount in (a)(1) institutional dollars \$ 0.00 Explanatory Notes Not applicable Other uses of (a)(2) or (a)(3) funds, if applications of the properties of the p	Amount in (a)(2) dollars, if applicable \$0.00 Amount in (a)(2) dollars, if applicable \$0.00 orked with our audit team to determine the amount of law of FY 17-FY19 - the time period that would best rep I funds. Amount in (a)(2) dollars, if applicable \$0.00	riately included in an estimate of lost revenue. Amount in (a)(3) dollars, if applicable \$ 0.00 ost revenue allowed per the guidelines. Lost revenue was derived by resent normal activity. Amount in (a)(3) dollars, if applicable

Lost Revenue

Amount in all institutional dollars \$2,404,220.10

^

Estimate how much of the lost revenue reported above came from revenue lost from each of the following sources:

These categories are the categories described in Question 3 of the HEERF Lost Revenue FAQs (March 19, 2021, available at https://www2.ed.gov/about/offices/list/ope/heerflostrevenuefaqs.pdf).

Academic Resources

\$ 0.00

Unpaid student accounts receivable or other student account debts (including

tuition, fees, and institutional charges)

Estimated Amount \$ 0.00

Room and board

Estimated Amount \$ 0.00

Enrollment declines, including reduced tuition, fees, and institutional charges

Estimated Amount \$758.498.00

Supported research

Estimated Amount \$ 0.00

Summer terms and camps

Estimated Amount \$ 0.00

Auxiliary services sources

Estimated Amount \$ 0.00 Cancelled ancillary events

Estimated Amount \$ 0.00

Disruption of food service

Estimated Amount

Dormitory services

Estimated Amount \$ 0.00

Childcare services

Estimated Amount \$ 0.00

Use of facilities or venues, including external events such as weddings, receptions, or conferences (other than

facilities associated with sectarian instruction or religious worship)

Estimated Amount \$ 0.00

Bookstore revenue

Estimated Amount \$ 0.00

Parking revenue

Estimated Amount \$ 0.00

Lease revenue

\$ 0.00

Royalties

Estimated Amount \$ 0.00

Other operating revenue

\$ 0.00

\$758,498.00

Total (a)(1) lost revenue funds

Total (a)(2) lost revenue funds

Total (a)(3) lost revenue funds

TOTAL LOST REVENUE HEERF

\$758,498.00

\$0.00

\$0.00

Estimated amounts need to sum to amounts reported in

9a

d) Briefly describe the "other operating revenue" reported above:

Brief description

Enrollment - Academic

10) Provide the unduplicated count of students who were enrolled at least once as a degree/certificate seeking student within the reporting period and their enrollment status at the end reporting period. The three statuses (completed, withdrawn, and still enrolled) need to add up to the total number of students enrolled.

Calendar year 2021: Enrollment status for all degree/certificate seeking students

a) Complete the following table for the applicable reporting period

	Number of degree/certificate seeking students	Number of degree/certificate seeking students who completed a program at your institution during the reporting period	Number of degree/certificate seeking students who did not complete during the reporting period but were still enrolled at your institution (i.e., last enrollment record at the end of the reporting period is not a withdraw record)	Number of degree/certificate seeking students who did not complete and withdrew from your institution (i.e., no completion record during the reporting period and the last enrollment record at the end of the reporting period is a withdraw record)
Academic level UNDERGRADUATE STUDENTS For students in both undergraduate and graduate categories, classify as a graduate student	Number	Number	Number	Number
	2,260	412	1,618	230
Academic level GRADUATE STUDENTS	Number	Number	Number	Number
	169	51	108	10

	Number of degree/certificate seeking students	Number of degree/certificate seeking students who completed a program at your institution during the reporting period	Number of degree/certificate seeking students who did not complete during the reporting period but were still enrolled at your institution (i.e., last enrollment record at the end of the reporting period is not a withdraw record)	Number of degree/certificate seeking students who did not complete and withdrew from your institution (i.e., no completion record during the reporting period and the last enrollment record at the end of the reporting period is a withdraw record)
For students in both undergraduate and graduate categories, classify as a graduate student				
Pell grant status (undergraduates only) PELL GRANT RECIPIENTS Designate the student as a Pell grant recipient if the student was a Pell grant recipient at any time within the applicable reporting period	Number	Number	Number	Number
	693	287	246	160
Pell grant status (undergraduates only) NON-PELL GRANT RECIPIENTS Designate the student as a Pell grant recipient if the student was a Pell grant recipient at any time within the applicable reporting period	Number	Number	Number	Number
	1,567	125	1,372	70
Enrollment intensity PART-TIME For students who had multiple enrollment intensities, classify as full-time	Number	Number	Number	Number
	276	100	106	70
Enrollment intensity FULL-TIME For students who had multiple enrollment intensities, classify as full-time	Number	Number	Number	Number
	2,153	363	1,620	170

Calendar year 2020: Enrollment status for all degree/certificate seeking students

Complete the following table
This table provides a historical comparison point for the current reporting period and since it is historical information it does not have to be updated on an annual basis. Institutions should submit responses in the early 2022 data collection process. However, if institutions need more time, they can submit responses in the early 2023 data collection process

	Number of degree/certificate seeking students enrolled during the calendar year	Number of degree/certificate seeking students who completed a program at your institution during the calendar year	Number of degree/certificate seeking students who did not complete calendar year but were still enrolled at your institution (i.e., last enrollment record at the end of the calendar year is not a withdraw record)	Number of degree/certificate seeking students who did not complete calendar year and withdrew from your institution (i.e., no completion record and the last enrollment record at the end of the calendar year is a withdraw record)
Academic level UNDERGRADUATE STUDENTS For students in both undergraduate and graduate categories, classify as a graduate student	Number	Number	Number	Number
	2,341	335	1,820	186
Academic level GRADUATE STUDENTS For students in both undergraduate and graduate categories, classify as a graduate student	Number	Number	Number	Number
	179	68	104	7
Pell grant status (undergraduates only) PELL GRANT RECIPIENTS Designate the student as a Pell grant recipient if the student was a Pell grant recipient at any time within the applicable reporting period	Number	Number	Number	Number
	744	102	599	43
Pell grant status (undergraduates only) NON-PELL GRANT RECIPIENTS Designate the student as a Pell grant recipient if the student was a Pell grant recipient at any time within the applicable reporting period	Number	Number	Number	Number
	1,597	233	1,221	143
Enrollment intensity PART-TIME For students who had multiple enrollment intensities, classify as full-time	Number	Number	Number	Number
	310	87	163	60

	Number of degree/certificate seeking students enrolled during the calendar year	Number of degree/certificate seeking students who completed a program at your institution during the calendar year	Number of degree/certificate seeking students who did not complete calendar year but were still enrolled at your institution (i.e., last enrollment record at the end of the calendar year is not a withdraw record)	Number of degree/certificate seeking students who did not complete calendar year and withdrew from your institution (i.e., no completion record and the last enrollment record at the end of the calendar year is a withdraw record)
Enrollment intensity FULL-TIME For students who had multiple enrollment intensities, classify as full-time	Number	Number	Number	Number
	2,210	316	1,761	133

Calendar year 2019: Enrollment status for all degree/certificate seeking students

c) Complete the following table

This table provides a historical comparison point for the current reporting period and since it is historical information it does not have to be updated on an annual basis. Institutions should submit responses in the early 2022 data collection process. However, if institutions need more time, they can submit responses in the early 2023 data collection process

	Number of degree/certificate seeking students enrolled during the calendar year	Number of degree/certificate seeking students who completed a program at your institution during the calendar year	Number of degree/certificate seeking students who did not complete calendar year but were still enrolled at your institution (i.e., last enrollment record at the end of the calendar year is not a withdraw record)	Number of degree/certificate seeking students who did not complete calendar year and withdrew from your institution (i.e., no completion record and the last enrollment record at the end of the calendar year is a withdraw record)
Academic level UNDERGRADUATE STUDENTS For students in both undergraduate and graduate categories, classify as a graduate student	Number	Number	Number	Number
	2,386	343	1,876	167
Academic level GRADUATE STUDENTS For students in both undergraduate and graduate categories, classify as a graduate student	Number	Number	Number	Number
	186	53	126	7
Pell grant status (undergraduates only) PELL GRANT RECIPIENTS Designate the student as a Pell grant recipient if the student was a Pell grant recipient at any time within the applicable reporting period	Number	Number	Number	Number
	766	101	627	38
Pell grant status (undergraduates only) NON-PELL GRANT RECIPIENTS Designate the student as a Pell grant recipient if the student was a Pell grant recipient at any time within the applicable reporting period	Number	Number	Number	Number
	1,620	242	1,249	129
Enrollment intensity PART-TIME For students who had multiple enrollment intensities, classify as full-time	Number	Number	Number	Number
	332	95	160	77
Enrollment intensity FULL-TIME For students who had multiple enrollment intensities, classify as full-time	Number	Number	Number	Number
	2,240	301	1,842	97

Enrollment - Race

10) Provide the unduplicated count of students who were enrolled at least once as a degree/certificate seeking student within the reporting period and their enrollment status at the end reporting period. The three statuses (completed, withdrawn, and still enrolled) need to add up to the total number of students enrolled.

a) Complete the following table for the applicable reporting period

	Number of degree/certificate seeking students	Number of degree/certificate seeking students who completed a program at your institution during the reporting period	Number of degree/certificate seeking students who did not complete during the reporting period but were still enrolled at your institution (i.e., last enrollment record at the end of the reporting period is not a withdraw record)	Number of degree/certificate seeking students who did not complete and withdrew from your institution (i.e., no completion record during the reporting period and the last enrollment record at the end of the reporting period is a withdraw record)
Race/ethnicity (IPEDS categories) AMERICAN INDIAN OR ALASKA NATIVE	Number	Number	Number	Number
	1	O	1	O
Race/ethnicity (IPEDS categories) ASIAN	Number	Number	Number	Number
	180	39	128	13
Race/ethnicity (IPEDS categories) BLACK OR AFRICAN AMERICAN	Number	Number	Number	Number
	103	24	62	17
Race/ethnicity (IPEDS categories) HISPANIC/LATINO	Number	Number	Number	Number
	301	38	221	42
Race/ethnicity (IPEDS categories) NATIVE HAWAIIAN OR OTHER PACIFIC ISLANDER	Number	Number	Number	Number
	2	2	O	O
Race/ethnicity (IPEDS categories) WHITE	Number	Number	Number	Number
	1,328	283	923	122
Race/ethnicity (IPEDS categories) TWO OR MORE RACES	Number	Number	Number	Number
	88	8	72	8
Race/ethnicity (IPEDS categories) RACE/ETHNICITY UNKNOWN	Number	Number	Number	Number
	284	32	219	33
Race/ethnicity (IPEDS categories) NONRESIDENT ALIEN	Number	Number	Number	Number
	142	37	100	5

Calendar year 2020: Enrollment status for all degree/certificate seeking students

b) Complete the following table

This table provides a historical comparison point for the current reporting period and since it is historical information it does not have to be updated on an annual basis. Institutions should submit responses in the early 2022 data collection process. However, if institutions need more time, they can submit responses in the early 2023 data collection process

	Number of degree/certificate seeking students enrolled during the calendar year	Number of degree/certificate seeking students who completed a program at your institution during the calendar year	Number of degree/certificate seeking students who did not complete calendar year but were still enrolled at your institution (i.e., last enrollment record at the end of the calendar year is not a withdraw record)	Number of degree/certificate seeking students who did not complete calendar year and withdrew from your institution (i.e., no completion record and the last enrollment record at the end of the calendar year is a withdraw record)
Race/ethnicity (IPEDS categories) AMERICAN INDIAN OR ALASKA NATIVE	Number	Number	Number	Number
	3	1	1	1
Race/ethnicity (IPEDS categories) ASIAN	Number	Number	Number	Number
	186	34	141	11
Race/ethnicity (IPEDS categories) BLACK OR AFRICAN AMERICAN	Number	Number	Number	Number
	108	19	84	5

	Number of degree/certificate seeking students enrolled during the calendar year	Number of degree/certificate seeking students who completed a program at your institution during the calendar year	Number of degree/certificate seeking students who did not complete calendar year but were still enrolled at your institution (i.e., last enrollment record at the end of the calendar year is not a withdraw record)	Number of degree/certificate seeking students who did not complete calendar year and withdrew from your institution (i.e., no completion record and the last enrollment record at the end of the calendar year is a withdraw record)
Race/ethnicity (IPEDS categories) HISPANIC/LATINO	Number	Number	Number	Number
	287	45	225	17
Race/ethnicity (IPEDS categories) NATIVE HAWAIIAN OR OTHER PACIFIC ISLANDER	Number	Number	Number	Number
	6	3	3	O
Race/ethnicity (IPEDS categories) WHITE	Number	Number	Number	Number
	1,420	252	1,072	96
Race/ethnicity (IPEDS categories) TWO OR MORE RACES	Number	Number	Number	Number
	85	4	78	3
Race/ethnicity (IPEDS categories) RACE/ETHNICITY UNKNOWN	Number	Number	Number	Number
	296	22	219	55
Race/ethnicity (IPEDS categories) NONRESIDENT ALIEN	Number	Number	Number	Number
	129	23	101	5

Calendar year 2019: Enrollment status for all degree/certificate seeking students

Complete the following table
This table provides a historical comparison point for the current reporting period and since it is historical information it does not have to be updated on an annual basis. Institutions should submit responses in the early 2022 data collection process. However, if institutions need more time, they can submit responses in the early 2023 data collection process

	Number of degree/certificate seeking students enrolled during the calendar year	Number of degree/certificate seeking students who completed a program at your institution during the calendar year	Number of degree/certificate seeking students who did not complete calendar year but were still enrolled at your institution (i.e., last enrollment record at the end of the calendar year is not a withdraw record)	Number of degree/certificate seeking students who did not complete calendar year and withdrew from your institution (i.e., no completion record and the last enrollment record at the end of the calendar year is a withdraw record)
Race/ethnicity (IPEDS categories) AMERICAN INDIAN OR ALASKA NATIVE	Number	Number	Number	Number
	4	O	3	1
Race/ethnicity (IPEDS categories) ASIAN	Number	Number	Number	Number
	183	30	144	9
Race/ethnicity (IPEDS categories) BLACK OR AFRICAN AMERICAN	Number	Number	Number	Number
	118	13	96	9
Race/ethnicity (IPEDS categories) HISPANIC/LATINO	Number	Number	Number	Number
	266	37	212	17
Race/ethnicity (IPEDS categories) NATIVE HAWAIIAN OR OTHER PACIFIC ISLANDER	Number	Number	Number	Number
	6	O	6	O
Race/ethnicity (IPEDS categories) WHITE	Number	Number	Number	Number
	1,459	239	1,163	57
Race/ethnicity (IPEDS categories) TWO OR MORE RACES	Number	Number	Number	Number
	69	1	64	4

	Number of degree/certificate seeking students enrolled during the calendar year	Number of degree/certificate seeking students who completed a program at your institution during the calendar year	Number of degree/certificate seeking students who did not complete calendar year but were still enrolled at your institution (i.e., last enrollment record at the end of the calendar year is not a withdraw record)	Number of degree/certificate seeking students who did not complete calendar year and withdrew from your institution (i.e., no completion record and the last enrollment record at the end of the calendar year is a withdraw record)
Race/ethnicity (IPEDS categories) RACE/ETHNICITY UNKNOWN	Number	Number	Number	Number
	311	43	196	72
Race/ethnicity (IPEDS categories) NONRESIDENT ALIEN	Number	Number	Number	Number
	156	33	118	5

Enrollment - Gender/Age

Provide the unduplicated count of students who were enrolled at least once as a degree/certificate seeking student within the reporting period and their enrollment status at the end reporting period. The three statuses (completed, withdrawn, and still enrolled) need to add up to the total number of students enrolled.

Calendar year 2021: Enrollment status for all degree/certificate seeking students

Complete the following table for the applicable reporting period

	Number of degree/certificate seeking students	Number of degree/certificate seeking students who completed a program at your institution during the reporting period	Number of degree/certificate seeking students who did not complete during the reporting period but were still enrolled at your institution (i.e., last enrollment record at the end of the reporting period is not a withdraw record)	Number of degree/certificate seeking students who did not complete and withdrew from your institution (i.e., no completion record during the reporting period and the last enrollment record at the end of the reporting period is a withdraw record)
Gender (IPEDS categories) WOMEN	Number	Number	Number	Number
	1,775	342	1,261	172
Gender (IPEDS categories) MEN	Number	Number	Number	Number
	654	121	465	68
Age (IPEDS categories) AGES 25 AND OLDER	Number	Number	Number	Number
	405	132	221	52
Age (IPEDS categories) AGES 24 AND YOUNGER	Number	Number	Number	Number
	2,022	330	1,505	187
Age (IPEDS categories) AGE NOT AVAILABLE IN ADMINISTRATIVE RECORDS (E.G., IPEDS, FAFSA, ETC.)	Number	Number	Number	Number
	2	1	O	1

Calendar year 2020: Enrollment status for all degree/certificate seeking students

b) Complete the following table

This table provides a historical comparison point for the current reporting period and since it is historical information it does not have to be updated on an annual basis. Institutions should submit responses in the early 2022 data collection process. However, if institutions need more time, they can submit responses in the early 2023 data collection process

	Number of degree/certificate seeking students enrolled during the calendar year	Number of degree/certificate seeking students who completed a program at your institution during the calendar year	Number of degree/certificate seeking students who did not complete calendar year but were still enrolled at your institution (i.e., last enrollment record at the end of the calendar year is not a withdraw record)	Number of degree/certificate seeking students who did not complete calendar year and withdrew from your institution (i.e., no completion record and the last enrollment record at the end of the calendar year is a withdraw record)
Gender (IPEDS categories) WOMEN	Number	Number	Number	Number
	1,833	297	1,398	138
Gender (IPEDS categories) MEN	Number	Number	Number	Number
	687	106	526	55
Age (IPEDS categories) AGES 25 AND OLDER	Number	Number	Number	Number
	420	113	273	34
Age (IPEDS categories) AGES 24 AND YOUNGER	Number	Number	Number	Number
	2,090	289	1,646	155
Age (IPEDS categories) AGE NOT AVAILABLE IN ADMINISTRATIVE RECORDS (E.G., IPEDS, FAFSA, ETC.)	Number	Number	Number	Number
	10	1	4	5

Calendar year 2019: Enrollment status for all degree/certificate seeking students

c) Complete the following table

This table provides a historical comparison point for the current reporting period and since it is historical information it does not have to be updated on an annual basis. Institutions should submit responses in the early 2022 data collection process. However, if institutions need more time, they can submit responses in the early 2023 data collection process

	Number of degree/certificate seeking students enrolled during the calendar year	Number of degree/certificate seeking students who completed a program at your institution during the calendar year	Number of degree/certificate seeking students who did not complete calendar year but were still enrolled at your institution (i.e., last enrollment record at the end of the calendar year is not a withdraw record)	Number of degree/certificate seeking students who did not complete calendar year and withdrew from your institution (i.e., no completion record and the last enrollment record at the end of the calendar year is a withdraw record)
Gender (IPEDS categories) WOMEN	Number	Number	Number	Number
	1,852	287	1,454	111
Gender (IPEDS categories) MEN	Number	Number	Number	Number
	720	109	548	63
Age (IPEDS categories) AGES 25 AND OLDER	Number	Number	Number	Number
	412	115	276	21
Age (IPEDS categories) AGES 24 AND YOUNGER	Number	Number	Number	Number
	2,118	280	1,724	114
Age (IPEDS categories) AGE NOT AVAILABLE IN ADMINISTRATIVE RECORDS (E.G., IPEDS, FAFSA, ETC.)	Number	Number	Number	Number
	42	1	2	39

FTE Positions



Are you accredited by an agency that does not have distance education within its scope of recognition and therefore relied on COVID-19 flexibilities to offer

distance education?